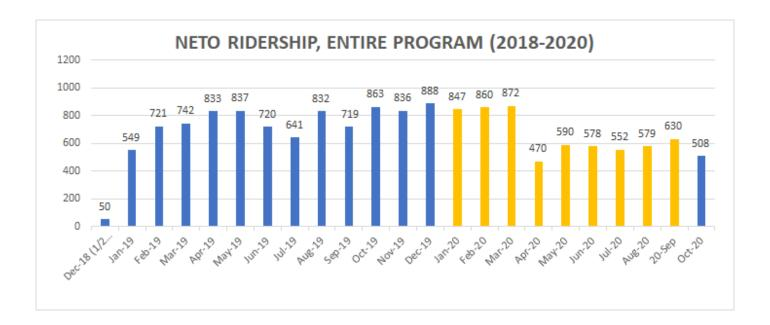


Trips		Trips t	o date	Pick ups		Drop offs	
	740	15	5,950	Reser's	287	Reser's	236
		,		Smuckers	75	Smuckers	108
				US Foods	15	US Foods	19
Trips by Zone							
Zone 1 (North of 6 <sup>th</sup> St.) 177							
Zone 2 (Between 6 <sup>th</sup> & 29 <sup>th</sup> St.)			378 185	Average Time		Average Distance	
Zone 3 (South of 29 <sup>th</sup> St.)				17.7	minutes		7.7 miles

## Trips by Time of Day

20%	of trips taken between 5am -9am
10%	of trips taken between 2pm -7pm
35%	of trips taken between 10pm-3am

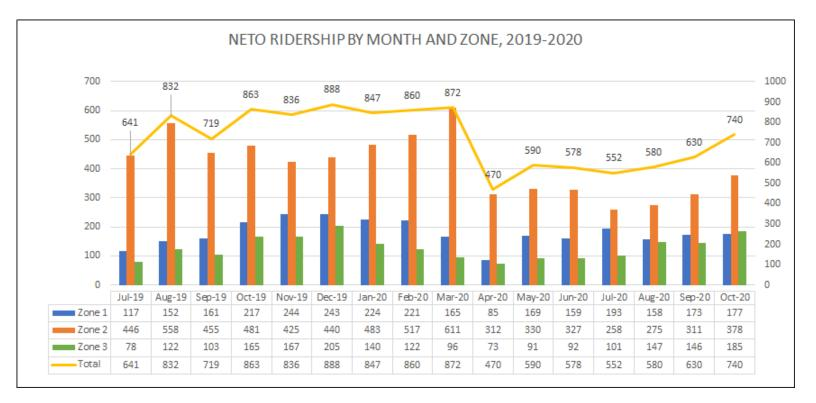




## NETO ridership

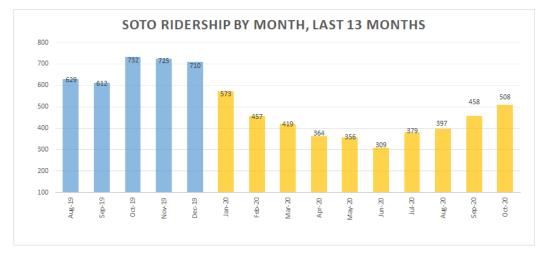
## Monthly comparisons - October 2020

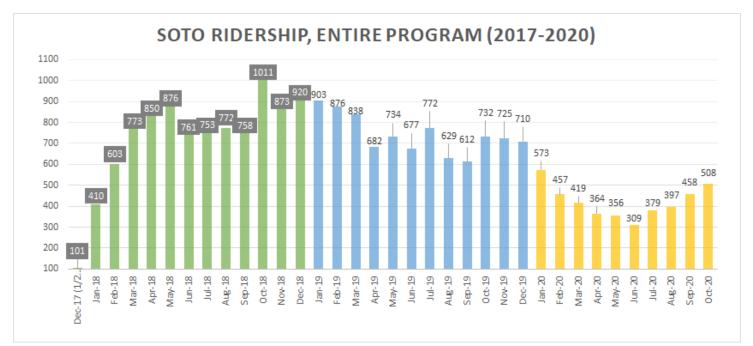






Trips		Trips to date		Pick ups		Drop offs	
	508	22,571		Target Frito Lay	122 141	Target Frito Lay	116 130
Trips by Zone			Average Time		Average Distance		
			128 301	18.	18.0 minutes		8.6 miles





## SOTO ridership

Monthly comparisons - October 2020



