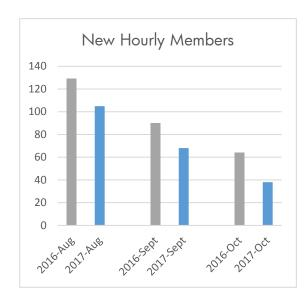
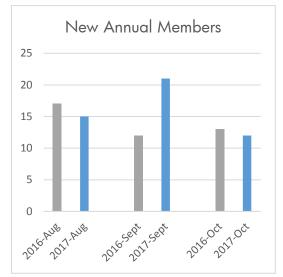
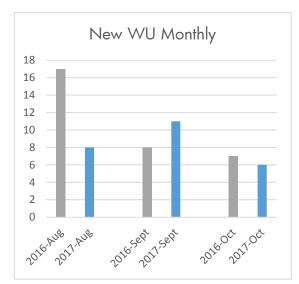
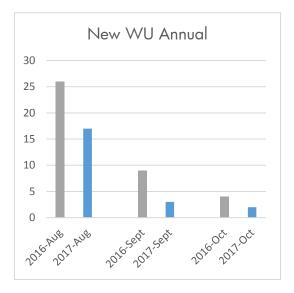
Monthly Report October 2017

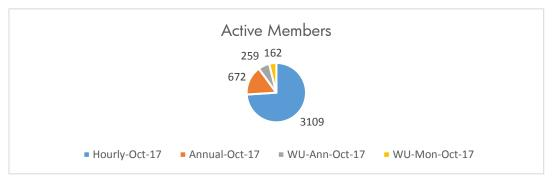


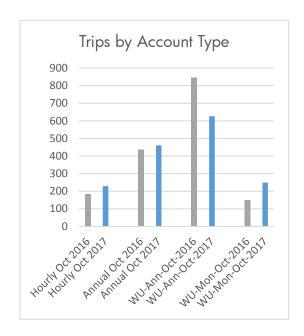


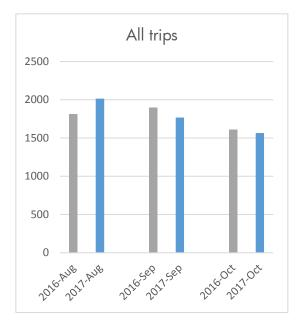












Operations notes

Bike availability	93%
Out of hub lockups	52
Multiple rentals trips	16%
Active riders last 3 mos.	589
Repairs reported	59

Notes/Events for October 2017

September Board Report incorrectly reported total signups, rather than total active members. This version is corrected.

Trips by account type, October 2017

Type	Avg. trip duration	Avg. trip distance
Washburn - Annual	14 min 30 sec	0.85
Washburn - Monthly	19 min 21 sec	0.93
Annual	24 min 29 sec	2.48
Hourly	42 min 7 sec	3.04